

District of Mackenzie

Financial statement presentation to Council

May 6, 2024

Agenda

01
Auditor's Report

02

Consolidated financial statements

03

Highlights

04

Questions



Auditor's Report

Independent Auditor's Report

- Clean audit report issued in respect of the consolidated financial statements in accordance with Canadian public sector accounting standards
- Emphasis of Matter paragraph for the restatement of prior period comparative information regarding the adoption of PS 3280 Asset Retirement Obligations



Audited Consolidated Financial Statements

Statement of Financial Position: Financial assets and liabilities

Financial assets and liabilities	2023	2022 (restated)
Cash and cash equivalents	\$2,079,579	\$2,717,968
Accounts receivable	1,856,846	1,315,842
Investments	23,828,776	21,054,027
Investment in Government Business Entities	4,222,804	3,483,036
Total financial assets	\$31,988,005	\$28,570,873
Accounts payable and accrued liabilities	\$1,835,973	\$1,592,973
Deferred revenue	581,605	461,936
Asset retirement	1,062,000	1,062,000
Total financial liabilities	\$3,479,578	\$3,116,909
Net financial assets	\$28,508,427	\$25,453,964



Statement of Financial Position: Non-financial assets

	2023	2022 (restated)
Tangible capital assets	\$48,056,607	\$46,132,292
Land held for resale	1,555,819	1,601,866
Inventories	72,753	103,074
Prepaid expenses	372,960	292,534
Total non-financial assets	\$50,058,139	\$48,129,766



Statement of Operations and Accumulated Surplus

	Budget	2023	2022 (restated)
Revenue	\$15,762,448	\$17,384,847	\$12,721,276
Expenses	12,336,261	12,402,011	11,601,605
Annual Surplus	\$3,426,187	\$4,982,836	\$1,119,671
Accumulated surplus, begining of year	\$73,583,730	\$73,583,730	\$73,147,899
Adjustment on adoption of the asset retirement obligation standard	-	-	(683,840)
Accumulated surplus, end of year	\$77,009,917	\$78,566,566	\$73,583,730



Statement of Changes in Net Financial Assets

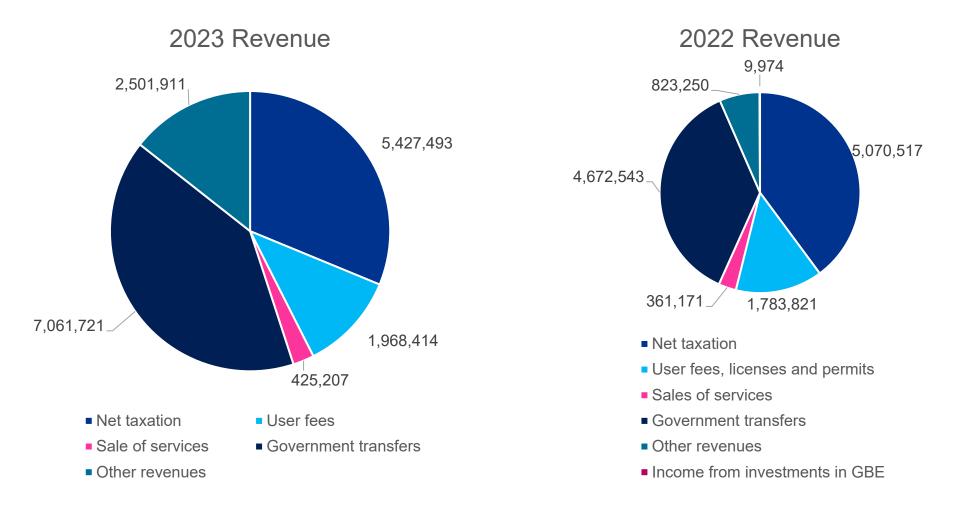
	Budget	2023	2022 (restated)
Annual Surplus	\$3,426,187	\$4,982,836	\$1,133,391
Net change in non-financial assets*	(2,002,288)	1,876,380	82,422
Net financial assets, begining of year	25,453,964	25,453,964	26,433,542
Adjustment on adoption of ARO	-	-	(1,062,000)
Net financial assets, end of year	\$23,451,676	\$27,330,344	\$25,453,964

^{*} Negative value represents an investment in non-financial assets



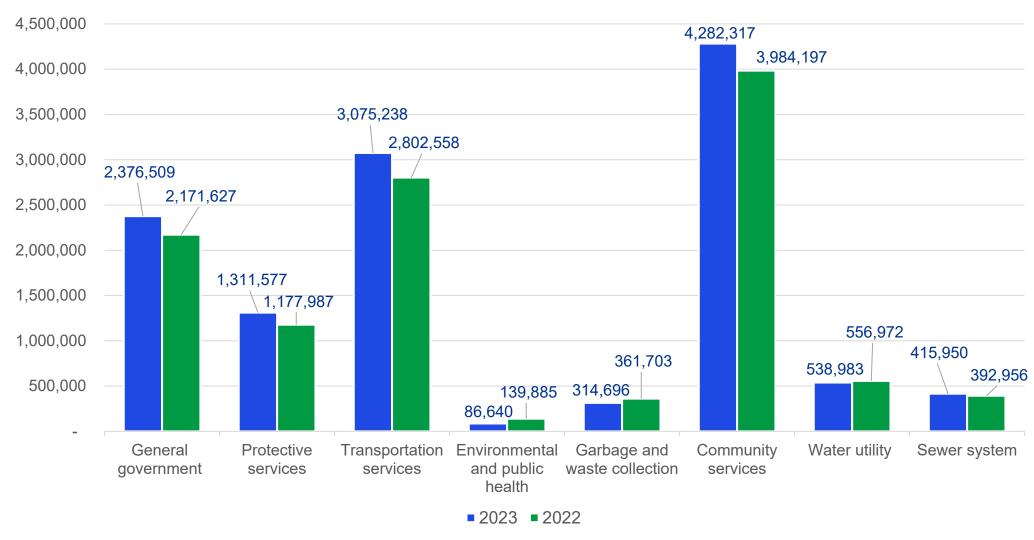
Highlights

Highlights - Revenue





Highlights - Expenses



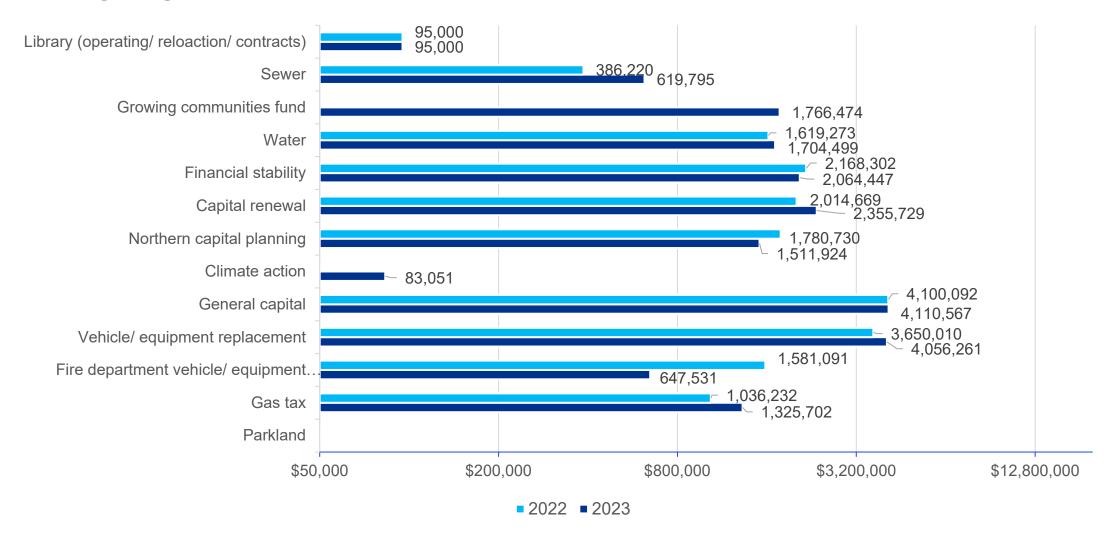


Highlights - Accumulated surplus

	2023	2022 (restated)
Invested in tangible capital assets	\$24,501,291	\$25,713,722
General fund	5,408,693	4,735,715
Water utility fund	(1,608,266)	(852,841)
Sanitary sewer utility fund	100,738	36,600
Reserves	4,223,452	4,495,095
Total accumulated surplus	\$32,625,908	\$34,128,291



Highlights-Reserves





Questions?

Thank you





kpmg.com/ca

The information contained herein is of a general nature and is not intended to address the circumstances of any particular individual or entity. Although we endeavour to provide accurate and timely information, there can be no guarantee that such information is accurate as of the date it is received or that it will continue to be accurate in the future. No one should act on such information without appropriate professional advice after a thorough examination of the particular situation.

© 2024 KPMG LLP, an Ontario limited liability partnership and a member firm of the KPMG global organization of independent member firms affiliated with KPMG International Limited, a private English company limited by guarantee. All rights reserved. The KPMG name and logo are trademarks used under license by the independent member firms of the KPMG global organization.